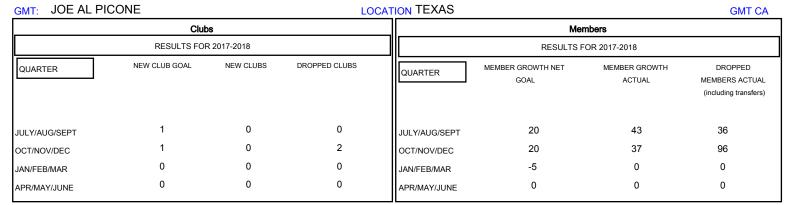
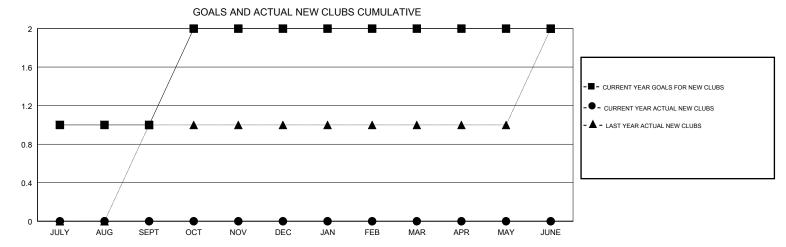


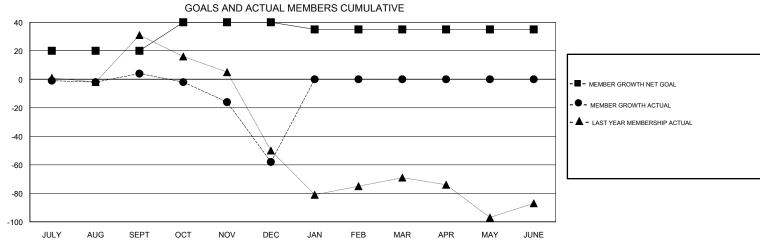
MONTHLY MEMBERSHIP PROGRESS REPORT

District 2 S1

2 S1 Results as of: 12/31/2017







DROPPED CLUBS: 2 DROPPED MEMBERS		27 CLUBS OF 52 ADDED 1 OR MORE NEW MEMBERS	GENDER DISTRIBUTION MALE 1,212 (73.06%) FEMALE 447 (26.94%) Women Percentage Fiscal Year Goal: 28%	
DECEASED	8	CLICK HERE FOR CUMULATIVE MEMBERSHIP DATA	TOTAL FAMILY UNIT MEMBERS	222
CLUB CANCELLED	30			440
OTHER	94		FAMILY MEMBERS PAYING HALF DUES	113
TOTAL	132			